






UNIT - 6 AT THE ZOO

Colour the pictures.






























What a long neck!












Bittu and Ammu with animals












Which animal is it?


Ammu shows Bittu other animals and asks about them.

It is big.
It has a long trunk.
What is it?



It is tall.
It has a long neck.
What is it?





Free Distribution by A.P. Government












Animals

(

Look at the pictures of animals and talk about









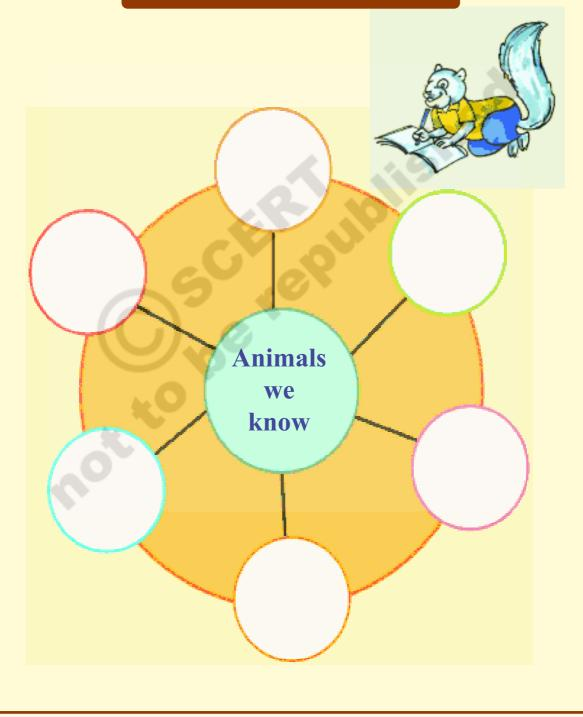




(

Animals we know

Write the names of the animals you know.



Free Distribution by A.P. Government









Which bird is it?



Ammu asks about the parrot and the peacock.

It has green feathers.
It has a red beak.
Which bird is it?

This is a

It has a blue neck.
It has colourful feathers.
Which bird is it?

This is a



- 1. What do you call these birds?
- 2. What is Ammu saying about these birds?







Birds

Look at the birds and talk about them.



black feathers sharp beak Crow



grey feathers small beak Sparrow







white feathers flat beak Duck

Free Distribution by A.P. Government










Ammu's new friend










Sharing food















Food items

Write the food items you know.












(

What do you see?














Goodbye!











Sing and dance

UVW, uvw
Do you know
Where they are?
'U' is there in umbrella,
V is there in van,
W is there in watch,
My friend.

You are hiding
In these words!
'X' is in X mas, my friend.
'Y' is in yak and yellow.
'Z' is in zoo and zebra.
Let me end here,
My dear friend.













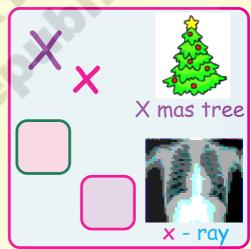
•

Read and copy

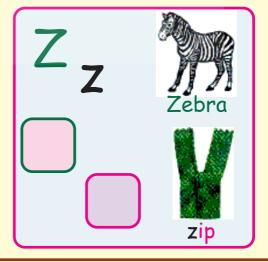






















Join the dots from 'a' to 'z' to get an animal. Write its name in the given box and colour it.



